

# AIMING AT STUDENTS

THE COLLEGE GUN VIOLENCE EPIDEMIC

BY ASHLEY CANNON



# **AIMING AT STUDENTS**

## THE COLLEGE GUN VIOLENCE EPIDEMIC

#### BY ASHLEY CANNON

CITIZENS CRIME COMMISSION OF NEW YORK CITY

OCTOBER 2016

When students and parents consider criteria for choosing a college, campus safety is typically not at the top of the list. But most students and parents probably don't realize that gun violence at colleges has exploded over the past five school years, increasing from just 12 incidents during the 2010-2011 school year to nearly 30 during the 2015-2016 school year—and that the number of shooting victims has also spiked to a disturbing level.

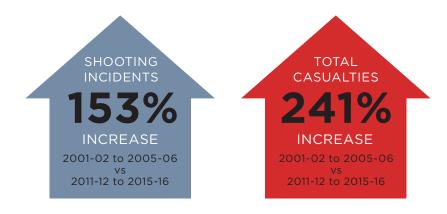
Given that studies have shown that gun violence victimization and mere exposure to gun violence can lead to poor academic performance, disruptions at school or work, relationship problems, and lasting emotional distress<sup>i</sup> – and, of course, the physical danger that shootings put students in – it is clear that campus safety needs to become more of a priority.

To analyze shooting trends at U.S. colleges, the Crime Commission reviewed 190 incidents at 142 colleges from the 2001-2002 school year through the 2015-2016 school year in which at least one person was intentionally shot (excluding the shooter) on the campus of a two- or four-year college, as well as incidents that occurred within two miles of a college campus, and at least one student was shot.

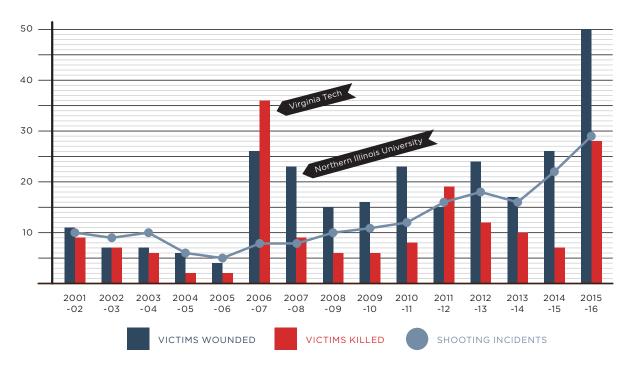
Unsurprisingly, the increase was most profound on colleges in states with increased access to guns. And based on current trends, the problem is likely to become much graver over the next decade. It is imperative that lawmakers, policymakers, college administrators, law enforcement and others begin to have a serious dialogue and enact meaningful reforms to address this epidemic and make America's colleges safe again.

#### A DRAMATIC INCREASE

Not only have the number of shooting incidents increased, but the number of casualties during those incidents has increased significantly as well since the fall of 2001. During the first five school years we examined (2001-02 to 2005-06), there were a total of 40 recorded shooting incidents on or near college campuses. The number of shootings increased 23% to 49 incidents during the 2006-07 to 2010-11 school years. Shootings doubled during the next five school years (2011-12 to 2015-16), increasing to 101 incidents—a 153% increase compared to the 2001-02 to 2005-06 school years. Tragically, between 2001-02 and 2005-06, there were 61 total casualties during college shooting incidents. During the 2006-07 to 2010-11 school years, casualties nearly tripled, increasing to 168 killed or wounded; 42% of these victims were shot during the mass shootings at Virginia Tech (49) and Northern Illinois University (21). Casualties continued to climb to 208 (24%) during the last five school years—a 241% increase compared to the 2001-02 to 2005-06 school years.



# SHOOTING INCIDENTS & CASUALTIES BY SCHOOL YEAR 2001-02 to 2015-16



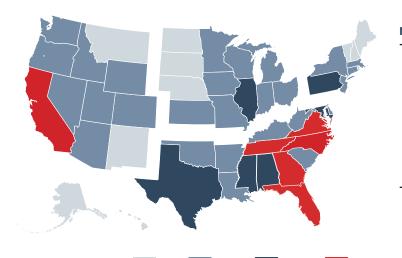
#### MORE GUNS = MORE COLLEGE SHOOTINGS

Twelve states experienced more than five shooting incidents on or near college campus—accounting for 64% of the 190 shooting incidents. The highest number of incidents occurred on or near campuses in Tennessee (14), California (14), Virginia (13), Georgia (13), North Carolina (11), and Florida (11).

We were unable to determine how shooters acquired the guns used in the majority of incidents. However, guns are widely accessible in these twelve states because they are home to more than 60,000 federally licensed dealers (FFLs)—comprising 44% of licensed gun dealers in the country. Moreover, the majority of these states are missing key policies that limit the availability guns, such as short-term renewable licensing with safety training requirements, universal background checks, providing full discretion to the issuing official to grant or deny a carry permit, and limits on multiple gun sales within 30-days. Further, firearms recovered by police in these states (following a crime or otherwise) are most often traced to retail sellers in the same state, indicating that the guns were either legally purchased from an FFL or a private seller, or the guns were diverted to the illegal market following theft or robbery, via gun dealers who participate in illegal or negligent sales, via straw purchasers, or by subsequent sales by unlicensed, private sellers.



# ALL REGIONS TOTAL 190



#### **NORTHEAST TOTAL 18 (9%)**

| PA | 7 |  |
|----|---|--|
| NJ | 5 |  |
| NY | 3 |  |
| MA | 2 |  |
| СТ | 1 |  |
|    |   |  |

#### **WEST TOTAL 25 (13%)**

# OF SHOOTINGS

| СА | 14 |  |
|----|----|--|
| AZ | 3  |  |
| WA | 2  |  |
| СО | 1  |  |
| ID | 1  |  |
| NV | 1  |  |
| OR | 1  |  |
| UT | 1  |  |
| WY | 1  |  |
|    |    |  |

**MIDWEST TOTAL 26 (14%)** 

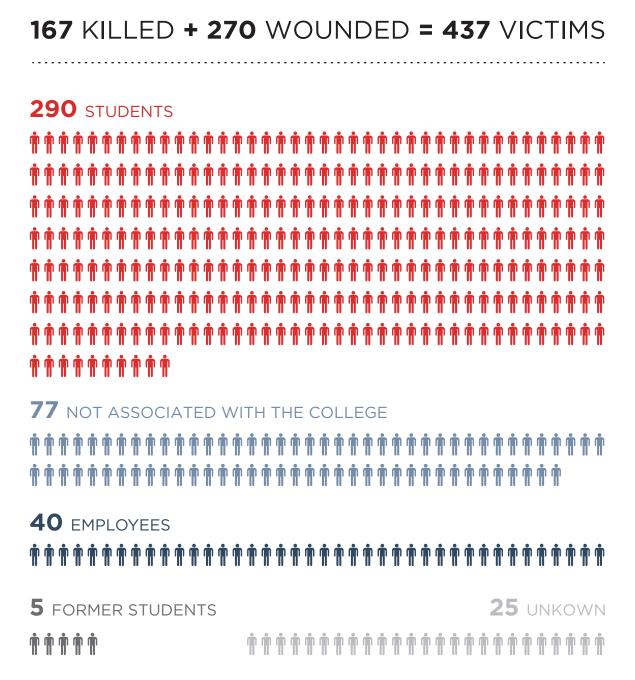
| IL | 8 |  |
|----|---|--|
| ОН | 5 |  |
| IN | 3 |  |
| MI | 3 |  |
| MN | 2 |  |
| WI | 2 |  |
| IA | 1 |  |
| KS | 1 |  |
| МО | 1 |  |
|    | • |  |

**SOUTH TOTAL 121 (64%)** 

| TN | 14 |  |
|----|----|--|
| GA | 13 |  |
| VA | 13 |  |
| FL | 11 |  |
| NC | 11 |  |
| AL | 9  |  |
| MD | 8  |  |
| TX | 8  |  |
| MS | 6  |  |
| KY | 5  |  |
| LA | 5  |  |
| AR | 4  |  |
| SC | 4  |  |
| DE | 3  |  |
| OK | 3  |  |
| DC | 2  |  |
| WV | 2  |  |
| '  |    |  |

#### STUDENTS ARE MOST OFTEN THE VICTIMS

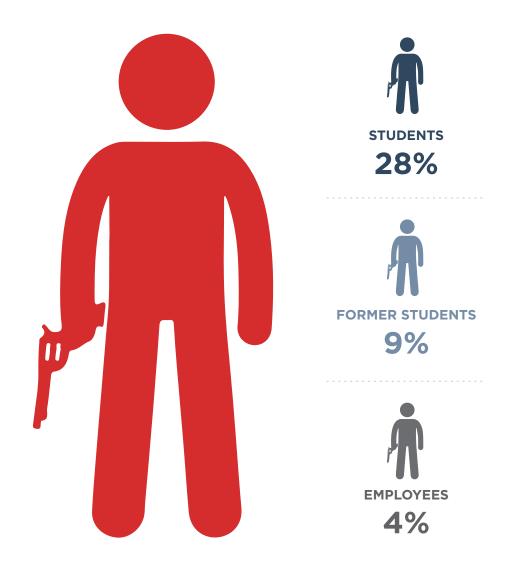
In the 190 shooting incidents between the 2001-02 and 2015-16 school years, 437 people were shot, including 167 killed and 270 wounded. The victims included 290 students, 77 individuals not associated with the college, 40 employees, and five former students (we were unable to determine the relationship of 25 victims). An estimated 2.5 million students were enrolled at the 142 colleges where shootings occurred, and, thus, were directly or indirectly exposed to gun violence.



## **SHOOTERS: NOT JUST STUDENTS**

Among the 145 incidents in which the shooter's relationship to the college was publicly identified, 59% of the shooters were not associated with the college, 28% were students, 9% were former students, and 4% were employees.

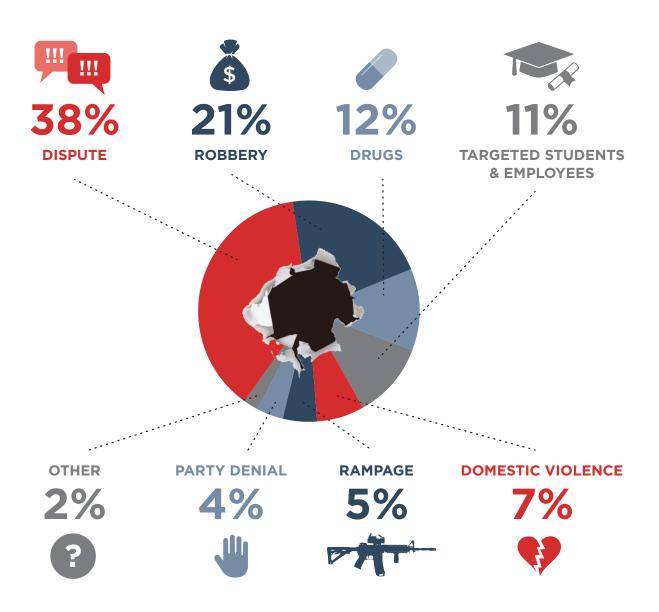
59% OF SHOOTERS
NOT ASSOCIATED WITH THE COLLEGE



[ Unknown relationship = 45 incidents ]

## **DISPUTES END WITH GUN SHOTS**

Of the 149 incidents in which the circumstances leading up to the shooting were identified, 38% involved a dispute, 21% involved robbery, 12% involved drugs, 11% involved targeted students and/or employees, 7% involved domestic violence, 5% involved rampages with mass casualties, 4% involved shooters who were denied entry to or kicked out of a party, and 2% involved other circumstances.



[ Unknown circumstances = 41 incidents ]

#### **RAMPAGE SHOOTERS = MORE CASUALTIES**

Although the majority of incidents involved disputes, the most victims were shot during rampage mass shooting incidents—92 total victims and 130 total victims, respectively. Victims killed in rampage mass shootings (66) accounted for more than one-third of victims killed in the 190 college shooting incidents; and nearly three-times as many were killed in those incidents than were killed in disputes (23). However, the number wounded in incidents involving disputes and rampages were almost equal—69 wounded and 64 wounded, respectively.

|          |                                     | INCIDENTS | KILLED +                            | WOUNDED                       | = VICTIMS                            |
|----------|-------------------------------------|-----------|-------------------------------------|-------------------------------|--------------------------------------|
| PAT      | RAMPAGE                             | 7         | 66<br>VICTIMS PER INCIDENT:<br>3-32 | 64 VICTIMS PER INCIDENT: 2-17 | 130<br>VICTIMS PER INCIDENT:<br>7-49 |
|          | DISPUTE                             | 56        | 23 VICTIMS PER INCIDENT: 0-3        | 69 VICTIMS PER INCIDENT: 0-5  | 92 VICTIMS PER INCIDENT: 1-6         |
| \$       | ROBBERY                             | 32        | 16 VICTIMS PER INCIDENT: 0-2        | 24 VICTIMS PER INCIDENT: 0-2  | 40 VICTIMS PER INCIDENT: 1-2         |
|          | TARGETED<br>STUDENTS &<br>EMPLOYEES | 16        | 18 VICTIMS PER INCIDENT: 0-3        | 20 VICTIMS PER INCIDENT: 0-3  | 38 VICTIMS PER INCIDENT: 1-6         |
| <b>"</b> | PARTY DENIAL                        | 6         | <b>2</b> VICTIMS PER INCIDENT: 0-1  | 25 VICTIMS PER INCIDENT: 1-11 | 27 VICTIMS PER INCIDENT: 1-12        |
|          | DRUGS                               | 18        | 11<br>VICTIMS PER INCIDENT:<br>0-1  | 10 VICTIMS PER INCIDENT: 0-1  | 21 VICTIMS PER INCIDENT: 1-2         |
| <b>9</b> | DOMESTIC<br>VIOLENCE                | 11        | 14<br>VICTIMS PER INCIDENT:<br>0-3  | 2 VICTIMS PER INCIDENT: 0-1   | 16 VICTIMS PER INCIDENT: 1-3         |
| ?        | OTHER                               | 3         | 1<br>VICTIMS PER INCIDENT:<br>0-1   | VICTIMS PER INCIDENT: 1-4     | 9 VICTIMS PER INCIDENT: 1-4          |
| ?        | UNKNOWN                             | 41        | 16 VICTIMS PER INCIDENT: 0-2        | 48 VICTIMS PER INCIDENT: 0-8  | 64 VICTIMS PER INCIDENT: 1-8         |
|          | TOTALS                              | 190       | 167 +                               | 270                           | = 437                                |

#### A TROUBLING EPIDEMIC

Given the increase in shooting incidents at colleges, and the likelihood that these incidents will continue to increase in frequency each school year, it is clear that real reforms must be enacted in order to make America's students safer.

Although shootings on or near college campuses are a common occurrence and we can expect the number of students impacted by gun violence to continue to grow, colleges are not currently required to report on shooting incidents. Under the Jeanne Clery Act ("Clery Act"), colleges that receive federal funding are required to report annually on criminal offenses occurring on campus, in or on non-campus buildings or property, and on public property. However, the criminal offenses are limited to "murder, sex offenses (forcible or non-forcible), robbery, aggravated assault, burglary, motor vehicle theft, manslaughter, arson, and arrests or person referred for campus disciplinary action for liquor law violations, drug-related violations, and weapons possession," among other crimes.

While shooting incidents are often captured as murder, manslaughter or aggravated assault in these statistics, it is difficult for prospective students and parents to parse out the proportion of crime involving firearms from these data to make an adequate assessment of campus safety and potential exposure to gun violence. The Clery Act should be amended to require reporting of all shooting incidents occurring on college campuses and incidents involving students near college campuses.

Legislators must also enact common-sense gun laws that make it harder for guns to get into the hands of so many people on or near college campuses. All states should implement a one-gun-a-month law, which prohibits buyers from purchasing more than one handgun each month in an effort to reduce straw purchasing and gun trafficking. Requiring all firearms purchasers/owners to receive safety training and be licensed for short, renewable periods, instituting universal background checks for all firearms purchases, and implementing "may issue" carry permit policies based on strict guidelines, would also reduce the likelihood of guns ending up in dangerous hands.

And given that the majority of shooters in these incidents were not students, colleges must work more closely with local law enforcement in order to keep students safe. Collaboration between these two groups will make it easier to identify potential threats off-campus and more quickly respond when non-student shooters endanger the lives of college students and employees.

Finally, prospective and current students and their parents must be educated on the severity of the issue. Unfortunately, gun violence exposure at college is now a common enough occurrence that it should be a factor to consider for students and parents when choosing a college. Educating the public on the scope of the problem will also propel change more swiftly. To start, *U.S. News & World Report* and other college-raters should immediately include gun violence statistics in their college rankings to better inform the public.

Without appropriate action, college students throughout the country will remain inadequately informed and exposed to senseless and preventable gun violence. We must learn from these shootings and do everything we can to protect America's future leaders.

| Month-<br>Year | College   | State | Victims<br>Shot &<br>Killed | Victims<br>Shot &<br>Wounded | Total<br>Victims Shot |
|----------------|---|-------|-----------------------------|------------------------------|-----------------------|
| Sep-01         | Grambling State University                      | LA    | 1                           | 0                            | 1                     |
| Oct-01         | Alcorn State University                         | MS    | 1                           | 1                            | 2                     |
| Oct-01         | Morris Brown College                            | GA    | 0                           | 2                            | 2                     |
| Jan-02         | Appalachian School of Law                       | VA    | 3                           | 3                            | 6                     |
| Jan-02         | Broward<br>Community College                    | FL    | 1                           | 0                            | 1                     |
| Jan-02         | Catawba College                                 | NC    | 1                           | 2                            | 3                     |
| Feb-02         | Farmingdale State College –<br>SUNY             | NY    | 0                           | 1                            | 1                     |
| Mar-02         | Southern University –<br>Baton Rouge            | LA    | 1                           | 0                            | 1                     |
| Apr-02         | Widener University                              | PA    | 1                           | 0                            | 1                     |
| May-02         | University of Michigan –<br>Ann Arbor           | MI    | 0                           | 2                            | 2                     |
| Oct-02         | California State University –<br>San Bernardino | CA    | 0                           | 1                            | 1                     |
| Oct-02         | University of Arizona                           | AZ    | 3                           | 0                            | 3                     |
| Dec-02         | University of Illinois –<br>Urbana-Champaign    | IL    | 0                           | 1                            | 1                     |
| Mar-03         | Ohio University                                 | ОН    | 1                           | 1                            | 2                     |
| Apr-03         | Georgia State University                        | GA    | 0                           | 1                            | 1                     |
| Apr-03         | University of Maryland –<br>College Park        | MD    | 0                           | 1                            | 1                     |
| Apr-03         | Miles College                                   | AL    | 1                           | 0                            | 1                     |

| Month-<br>Year | College                                    | State | Victims<br>Shot &<br>Killed | Victims<br>Shot &<br>Wounded | Total<br>Victims Shot |
|----------------|--|-------|-----------------------------|------------------------------|-----------------------|
| May-03         | Case Western Reserve<br>University         | ОН    | 1                           | 2                            | 3                     |
| May-03         | Northeastern University                    | MA    | 1                           | 0                            | 1                     |
| Aug-03         | Dyersburg State<br>Community College       | TN    | 0                           | 3                            | 3                     |
| Oct-03         | Virginia State University                  | VA    | 1                           | 0                            | 1                     |
| Oct-03         | Rider University                           | NJ    | 0                           | 2                            | 2                     |
| Nov-03         | Norfolk State University                   | VA    | 1                           | 0                            | 1                     |
| Jan-04         | Benedictine University                     | IL    | 1                           | 0                            | 1                     |
| Apr-04         | Farleigh Dickinson University –<br>Florham | NJ    | 0                           | 1                            | 1                     |
| Apr-04         | Virginia Commonwealth<br>University        | VA    | 1                           | 0                            | 1                     |
| Apr-04         | University of Virginia                     | VA    | 0                           | 1                            | 1                     |
| Apr-04         | Edward Waters College                      | FL    | 1                           | 0                            | 1                     |
| May-04         | Florida Institute of Technology            | FL    | 1                           | 0                            | 1                     |
| Sep-04         | Butler University                          | IN    | 1                           | 0                            | 1                     |
| Oct-04         | Marquette University                       | WI    | 0                           | 3                            | 3                     |
| Jan-05         | LaGuardia<br>Community College             | NY    | 0                           | 1                            | 1                     |
| Apr-05         | Wilberforce University                     | ОН    | 0                           | 1                            | 1                     |
| Jun-05         | Temple University                          | PA    | 1                           | 0                            | 1                     |

| Month-<br>Year | College                                      | State | Victims<br>Shot &<br>Killed | Victims<br>Shot &<br>Wounded | Total<br>Victims Shot |
|----------------|--|-------|-----------------------------|------------------------------|-----------------------|
| Aug-05         | University of Maryland –<br>College Park     | MD    | 0                           | 1                            | 1                     |
| Sep-05         | Vanderbilt University                        | TN    | 0                           | 1                            | 1                     |
| Oct-05         | Howard University                            | DC    | 0                           | 1                            | 1                     |
| Nov-05         | Johnson & Wales University –<br>North Miami  | FL    | 1                           | 1                            | 2                     |
| Jan-06         | Old Dominion University                      | VA    | 0                           | 1                            | 1                     |
| Jul-06         | University of Wyoming                        | WY    | 1                           | 0                            | 1                     |
| Sep-06         | Shepherd University                          | WV    | 2                           | 0                            | 2                     |
| Sep-06         | Franklin & Marshall College                  | PA    | 0                           | 1                            | 1                     |
| Sep-06         | Duquesne University                          | PA    | 0                           | 5                            | 5                     |
| Oct-06         | South Carolina State University              | SC    | 1                           | 0                            | 1                     |
| Nov-06         | St. Joseph's University                      | PA    | 0                           | 2                            | 2                     |
| Mar-07         | University of North Carolina –<br>Greensboro | NC    | 0                           | 1                            | 1                     |
| Apr-07         | University of Washington                     | WA    | 1                           | 0                            | 1                     |
| Apr-07         | Virginia Tech                                | VA    | 32                          | 17                           | 49                    |
| Sep-07         | Delaware State University                    | DE    | 1                           | 1                            | 2                     |
| Sep-07         | University of Memphis                        | TN    | 1                           | 0                            | 1                     |
| Nov-07         | Contra Costa<br>Community College            | CA    | 0                           | 1                            | 1                     |

| Month-<br>Year | College                                     | State | Victims<br>Shot &<br>Killed | Victims<br>Shot &<br>Wounded | Total<br>Victims Shot |
|----------------|---|-------|-----------------------------|------------------------------|-----------------------|
| Dec-07         | Louisiana State University –<br>Baton Rouge | LA    | 2                           | 0                            | 2                     |
| Feb-08         | Northern Illinois University                | IL    | 5                           | 16                           | 21                    |
| Feb-08         | Arkansas State University                   | AR    | 0                           | 1                            | 1                     |
| Feb-08         | University of Arkansas –<br>Little Rock     | AR    | 0                           | 1                            | 1                     |
| Jul-08         | South Mountain<br>Community College         | AZ    | 0                           | 3                            | 3                     |
| Sep-08         | Virginia Commonwealth<br>University         | VA    | 0                           | 2                            | 2                     |
| Oct-08         | Northeast Lakeview<br>Community College     | TX    | 1                           | 0                            | 1                     |
| Oct-08         | University of Central Arkansas              | AR    | 2                           | 1                            | 3                     |
| Nov-08         | Savannah State University                   | GA    | 0                           | 1                            | 1                     |
| Apr-09         | Henry Ford<br>Community College             | MI    | 1                           | 0                            | 1                     |
| Apr-09         | Hampton University                          | VA    | 0                           | 2                            | 2                     |
| May-09         | Georgia Tech                                | GA    | 0                           | 1                            | 1                     |
| May-09         | Wesleyan University                         | СТ    | 1                           | 0                            | 1                     |
| May-09         | Harvard University                          | MA    | 1                           | 0                            | 1                     |
| Jul-09         | Texas Southern University                   | TX    | 0                           | 8                            | 8                     |
| Aug-09         | Langston University                         | OK    | 0                           | 4                            | 4                     |
| Aug-09         | Virginia Union University                   | VA    | 0                           | 1                            | 1                     |

| Month-<br>Year | College                                     | State | Victims<br>Shot &<br>Killed | Victims<br>Shot &<br>Wounded | Total<br>Victims Shot |
|----------------|---|-------|-----------------------------|------------------------------|-----------------------|
| Sep-09         | Skyline College                             | CA    | 0                           | 1                            | 1                     |
| Sep-09         | Clark Atlanta University                    | GA    | 1                           | 1                            | 2                     |
| Dec-09         | Mountain State University                   | WV    | 0                           | 1                            | 1                     |
| Jan-10         | University of Minnesota –<br>Twin Cities    | MN    | 0                           | 1                            | 1                     |
| Feb-10         | University of Alabama –<br>Huntsville       | AL    | 3                           | 3                            | 6                     |
| Feb-10         | Northern Illinois University                | IL    | 0                           | 1                            | 1                     |
| Mar-10         | Ohio State University –<br>Columbus         | ОН    | 1                           | 1                            | 2                     |
| Mar-10         | Diablo Valley College                       | CA    | 0                           | 1                            | 1                     |
| Apr-10         | Frostburg State University                  | MD    | 1                           | 1                            | 2                     |
| Aug-10         | Catholic University                         | DC    | 1                           | 0                            | 1                     |
| Sep-10         | Colorado State University –<br>Fort Collins | со    | 0                           | 1                            | 1                     |
| Sep-10         | Seton Hall University                       | NJ    | 1                           | 4                            | 5                     |
| Oct-10         | Mid-Atlantic Christian University           | NC    | 1                           | 0                            | 1                     |
| Oct-10         | Langston University                         | ОК    | 0                           | 1                            | 1                     |
| Oct-10         | Winona State University                     | MN    | 0                           | 2                            | 2                     |
| Feb-11         | Youngstown State University                 | ОН    | 1                           | 11                           | 12                    |
| Feb-11         | Middle Tennessee<br>State University        | TN    | 0                           | 1                            | 1                     |

| Month-<br>Year | College   | State | Victims<br>Shot &<br>Killed | Victims<br>Shot &<br>Wounded | Total<br>Victims Shot |
|----------------|---|-------|-----------------------------|------------------------------|-----------------------|
| Apr-11         | Southern Union State<br>Community College – Opelika | AL    | 1                           | 1                            | 2                     |
| May-11         | San Jose State University                           | CA    | 2                           | 0                            | 2                     |
| Jun-11         | Old Dominion University                             | VA    | 1                           | 1                            | 2                     |
| Jun-11         | University of Nevada –<br>Reno                      | NV    | 0                           | 1                            | 1                     |
| Sep-11         | Temple University                                   | PA    | 0                           | 1                            | 1                     |
| Sep-11         | Lane College  | TN    | 0                           | 1                            | 1                     |
| Oct-11         | University of Maryland –<br>Baltimore               | MD    | 0                           | 1                            | 1                     |
| Oct-11         | University of Arkansas –<br>Little Rock             | AR    | 0                           | 1                            | 1                     |
| Nov-11         | University of Southern California                   | CA    | 0                           | 2                            | 2                     |
| Nov-11         | University of Idaho                                 | ID    | 1                           | 0                            | 1                     |
| Nov-11         | University of Illinois –<br>Urbana-Champaign        | IL    | 0                           | 3                            | 3                     |
| Nov-11         | Northern Illinois University                        | IL    | 1                           | 0                            | 1                     |
| Dec-11         | Niagara University                                  | NY    | 1                           | 0                            | 1                     |
| Dec-11         | Virginia Tech                                       | VA    | 1                           | 0                            | 1                     |
| Jan-12         | University of South Alabama                         | AL    | 1                           | 0                            | 1                     |
| Mar-12         | Mississippi State University –<br>Starkville        | MS    | 1                           | 0                            | 1                     |
| Mar-12         | Jackson State University                            | MS    | 1                           | 0                            | 1                     |

| Month-<br>Year | College   | State | Victims<br>Shot &<br>Killed | Victims<br>Shot &<br>Wounded | Total<br>Victims Shot |
|----------------|---|-------|-----------------------------|------------------------------|-----------------------|
| Apr-12         | Oikos University                                | CA    | 7                           | 3                            | 10                    |
| Apr-12         | University of Southern California               | CA    | 2                           | 0                            | 2                     |
| Jun-12         | Auburn University                               | AL    | 3                           | 3                            | 6                     |
| Aug-12         | Illinois State University                       | IL    | 0                           | 1                            | 1                     |
| Sep-12         | Morgan State University                         | MD    | 0                           | 1                            | 1                     |
| Oct-12         | Southern Polytechnic<br>State University        | GA    | 0                           | 1                            | 1                     |
| Oct-12         | University of Southern California               | CA    | 0                           | 4                            | 4                     |
| Nov-12         | Morgan State University                         | MD    | 0                           | 1                            | 1                     |
| Jan-13         | Hazard Community and<br>Technical College       | KY    | 3                           | 0                            | 3                     |
| Jan-13         | Stevens Institute of<br>Business and Art        | МО    | 0                           | 1                            | 1                     |
| Jan-13         | Chicago State University                        | IL    | 1                           | 0                            | 1                     |
| Jan-13         | Lone Star University –<br>North Harris          | TX    | 0                           | 3                            | 3                     |
| Feb-13         | Morehouse College                               | GA    | 0                           | 1                            | 1                     |
| Feb-13         | University of Maryland –<br>College Park        | MD    | 1                           | 1                            | 2                     |
| Feb-13         | Coastal Carolina University                     | sc    | 1                           | 0                            | 1                     |
| Apr-13         | New River Community College –<br>Christiansburg | VA    | 0                           | 2                            | 2                     |
| Apr-13         | Elizabeth City State University                 | NC    | 0                           | 1                            | 1                     |

| Month-<br>Year | College                                | State | Victims<br>Shot &<br>Killed | Victims<br>Shot &<br>Wounded | Total<br>Victims Shot |
|----------------|--|-------|-----------------------------|------------------------------|-----------------------|
| Apr-13         | Grambling State University             | LA    | 0                           | 3                            | 3                     |
| Apr-13         | Stillman College                       | AL    | 0                           | 1                            | 1                     |
| Jun-13         | Santa Monica College                   | CA    | 5                           | 2                            | 7                     |
| Jun-13         | Morehouse College                      | GA    | 1                           | 1                            | 2                     |
| Sep-13         | Savannah State University              | GA    | 1                           | 0                            | 1                     |
| Oct-13         | Eastern Michigan University            | МІ    | 1                           | 0                            | 1                     |
| Nov-13         | North Carolina A&T<br>State University | NC    | 0                           | 1                            | 1                     |
| Jan-14         | Widener University                     | PA    | 0                           | 1                            | 1                     |
| Jan-14         | Purdue University –<br>West Lafayette  | IN    | 1                           | 0                            | 1                     |
| Jan-14         | South Carolina State University        | SC    | 1                           | 0                            | 1                     |
| Jan-14         | Los Angeles Valley College             | CA    | 1                           | 0                            | 1                     |
| Jan-14         | Grambling State University             | LA    | 0                           | 1                            | 1                     |
| Jan-14         | Tennessee State University             | TN    | 0                           | 1                            | 1                     |
| Jan-14         | Eastern Florida State College          | FL    | 0                           | 1                            | 1                     |
| Feb-14         | Union University                       | TN    | 1                           | 0                            | 1                     |
| Apr-14         | Iowa Western<br>Community College      | IA    | 0                           | 1                            | 1                     |
| May-14         | Marquette University                   | WI    | 0                           | 1                            | 1                     |

| Month-<br>Year | College                                     | State | Victims<br>Shot &<br>Killed | Victims<br>Shot &<br>Wounded | Total<br>Victims Shot |
|----------------|---|-------|-----------------------------|------------------------------|-----------------------|
| May-14         | Paine College                               | GA    | 0                           | 1                            | 1                     |
| May-14         | University of California –<br>Santa Barbara | CA    | 3                           | 7                            | 10                    |
| Jun-14         | Seattle Pacific University                  | WA    | 1                           | 2                            | 3                     |
| Sep-14         | Savannah State University                   | GA    | 0                           | 1                            | 1                     |
| Sep-14         | Tennessee State University                  | TN    | 0                           | 1                            | 1                     |
| Sep-14         | Indiana State University                    | IN    | 0                           | 1                            | 1                     |
| Sep-14         | Tennessee State University                  | TN    | 0                           | 1                            | 1                     |
| Oct-14         | Langston University                         | ОК    | 0                           | 1                            | 1                     |
| Oct-14         | North Carolina A&T<br>State University      | NC    | 1                           | 0                            | 1                     |
| Oct-14         | Tennessee State University                  | TN    | 0                           | 2                            | 2                     |
| Nov-14         | Delaware State University                   | DE    | 0                           | 1                            | 1                     |
| Nov-14         | Florida State University                    | FL    | 0                           | 3                            | 3                     |
| Nov-14         | St. John's College                          | MD    | 0                           | 1                            | 1                     |
| Dec-14         | Jackson State University                    | MS    | 0                           | 2                            | 2                     |
| Dec-14         | Auburn University                           | AL    | 1                           | 0                            | 1                     |
| Feb-15         | University of South Carolina –<br>Columbia  | SC    | 1                           | 0                            | 1                     |
| Feb-15         | Vanderbilt University                       | TN    | 1                           | 0                            | 1                     |

| Month-<br>Year | College                     | State | Victims<br>Shot &<br>Killed | Victims<br>Shot &<br>Wounded | Total<br>Victims Shot |
|----------------|-----------------------------|-------|-----------------------------|------------------------------|-----------------------|
| Feb-15         | Bethune-Cookman University  | FL    | 0                           | 3                            | 3                     |
| Apr-15         | Lane College                | TN    | 0                           | 1                            | 1                     |
| Apr-15         | Bethune-Cookman University  | FL    | 0                           | 4                            | 4                     |
| Apr-15         | Wayne<br>Community College  | NC    | 1                           | 0                            | 1                     |
| Apr-15         | University of Kentucky      | KY    | 1                           | 0                            | 1                     |
| Apr-15         | Delaware State University   | DE    | 0                           | 3                            | 3                     |
| Apr-15         | Johnson C. Smith University | NC    | 0                           | 1                            | 1                     |
| Aug-15         | Wichita State University    | KS    | 1                           | 0                            | 1                     |
| Aug-15         | Texas Southern University   | TX    | 1                           | 1                            | 2                     |
| Aug-15         | Savannah State University   | GA    | 1                           | 0                            | 1                     |
| Sep-15         | Sacramento City College     | CA    | 1                           | 2                            | 3                     |
| Sep-15         | University of Utah          | UT    | 0                           | 2                            | 2                     |
| Sep-15         | Delta State University      | MS    | 1                           | 0                            | 1                     |
| Sep-15         | Jackson State University    | MS    | 0                           | 1                            | 1                     |
| Oct-15         | Umpqua<br>Community College | OR    | 9                           | 9                            | 18                    |
| Oct-15         | Texas Southern University   | TX    | 0                           | 1                            | 1                     |
| Oct-15         | Texas Southern University   | TX    | 0                           | 1                            | 1                     |

| Month-<br>Year | College                                 | State | Victims<br>Shot &<br>Killed | Victims<br>Shot &<br>Wounded | Total<br>Victims Shot |
|----------------|---|-------|-----------------------------|------------------------------|-----------------------|
| Oct-15         | Texas Southern University               | тх    | 1                           | 1                            | 2                     |
| Oct-15         | Northern Arizona University             | AZ    | 1                           | 3                            | 4                     |
| Oct-15         | Tennessee State University              | TN    | 0                           | 3                            | 3                     |
| Oct-15         | Tennessee State University              | TN    | 1                           | 3                            | 4                     |
| Oct-15         | North Carolina Central University       | NC    | 0                           | 1                            | 1                     |
| Oct-15         | Miles College                           | AL    | 1                           | 0                            | 1                     |
| Nov-15         | Winston-Salem State University          | NC    | 1                           | 1                            | 2                     |
| Dec-15         | University of Kentucky                  | KY    | 0                           | 1                            | 1                     |
| Dec-15         | Kentucky State University               | KY    | 0                           | 2                            | 2                     |
| Dec-15         | Florida Atlantic University             | FL    | 1                           | 0                            | 1                     |
| Mar-16         | Georgia State University                | GA    | 0                           | 1                            | 1                     |
| Mar-16         | Johnson C. Smith University             | NC    | 0                           | 1                            | 1                     |
| Apr-16         | University of Kentucky                  | KY    | 1                           | 1                            | 2                     |
| Apr-16         | Rutgers University –<br>Newark          | NJ    | 1                           | 1                            | 2                     |
| Apr-16         | Tuskegee University                     | AL    | 0                           | 2                            | 2                     |
| May-16         | New Jersey Institute of Technology      | NJ    | 1                           | 0                            | 1                     |
| May-16         | Florida State College –<br>Jacksonville | FL    | 0                           | 1                            | 1                     |

| Month-<br>Year | College                                   | State | Victims<br>Shot &<br>Killed | Victims<br>Shot &<br>Wounded | Total<br>Victims Shot |
|----------------|---|-------|-----------------------------|------------------------------|-----------------------|
| Jun-16         | University of California –<br>Los Angeles | CA    | 1                           | 0                            | 1                     |
| Jun-16         | Bethune-Cookman University                | FL    | 0                           | 1                            | 1                     |
| Jul-16         | El Centro College                         | TX    | 5                           | 10                           | 15                    |
| TOTAL          |   | 167   | 270                         | 437                          |                       |

#### **METHODOLOGY**

To identify incidents of gun violence on or near college campuses, the Crime Commission reviewed descriptions of shootings found in news reports and lists created by government entities, advocacy groups, and campus safety organizations.

#### Criteria for inclusion:

At least one person was intentionally shot (excluding shooter) by a civilian on or near the campus of a 2-year or 4-year institution of higher education (i.e., college, university or community college) in the United States during the period of August 16, 2001 through August 15, 2016.

- "Shot" includes penetrating wounds and graze wounds.
- "On campus" shootings include incidents occurring on any property owned or controlled by an institution or by a student organization or is used in direct support of, or in relation to, the institution's educational purposes, involving any category of victim or shooter (i.e., student, former student, employee, not associated, or unknown).
- "Near campus" shootings include incidents occurring on private or public property within two miles of a campus and at least one victim was a current student.

Enrollment data for the most recent term available were collected from institution websites, Google, and news reports.

Every effort was made to be thorough in reviewing the sources used. As institutions of higher education are not required to publicly report incidents of gun violence, the incidents included in this report should not be considered as constituting an exhaustive list of gun violence on or near college campuses.

#### **ENDNOTES**

- i. L. Langton & J. Truman, "Socio-Emotional Impact of Violent Crime," Special Report (Washington, DC: U.S. Department of Justice, Office of Justice Programs, Bureau of Justice Statistics, 2014 September); C.C. Henrich, M. Schwab-Stone, K. Fanti, S.M. Jones, & V. Ruchkin, "The Association of Community Violence Exposure with Middle School Achievement: A Prospective Study," Journal of Applied Developmental Psychology 25(3) (2004), 327–348; D. Schwartz & A. Gorman, "Community Violence Exposure and Children's Academic Performance," Journal of Educational Psychology 95 (2003), 163–173; T. Mathews, M. Dempsey, & S. Overstreet, "Effects of Exposure to Community Violence on School Functioning: The Mediating Role of Posttraumatic Stress," Behaviour Research and Therapy 47 (2009), 586–591.
- ii. U.S. Department of Justice, Bureau of Alcohol, Tobacco, Firearms and Explosives, *Firearms Commerce in the United States: Annual Statistical Update 2015* (2016 March 15) https://www.atf.gov/file/89561/download
- iii. Alabama, Florida, Georgia, Mississippi, Tennessee, Texas and Virginia are missing all five policies. Pennsylvania is missing four of the policies (PA requires background checks at the point of transfer for handguns only). Illinois and North Carolina are missing three of the policies (IL requires a license to purchase or possess before acquiring any firearm, the license cannot be obtained without a background check and are valid for 10 years. NC requires a permit to purchase or concealed carry permit for handguns only, the permits cannot be obtained without a background check and are valid for 5 years.) California and Maryland are the only states with all five policies; however, some of the policies enacted in these states are missing key elements. California could enhance its laws by: shortening the 5 year duration for permits to purchase; limiting the number of firearms that may be purchased by the holder of a permit; and expanding the multiple sales restriction to limit the purchase of any type of firearm (not just handguns) within 30 days. Maryland could enhance its laws by expanding background checks and permit requirements to the purchase of any firearm (not just handguns); requiring concealed carry permit applicants to be of good character; expanding the multiple sales restriction to limit the purchase of any type of firearm (not just handguns and assault weapons) within 30 days; shortening the 10 year duration for permits to purchase; and limiting the number of firearms that may be purchased by the holder of a permit. See policy summaries on universal background checks, sales of multiple guns, concealed weapons permitting, and licensing of owners & purchasers, Law Center to Prevent Gun Violence http://smartgunlaws.org/search-gun-law-by-gun-policy/
- iv. See individual state trace data reports, U.S. Department of Justice, Bureau of Alcohol, Tobacco, Firearms and Explosives, Firearms Trace Data 2015 https://www.atf.gov/about/firearms-trace-data-2015
- v. Mayors Against Illegal Guns, *Trace the Guns: The Link Between Gun Laws and Interstate Gun Trafficking* (2010 September) http://everytownresearch.org/reports/trace-the-guns/
- vi. 20 U.S.C. § 1092(f)(1)(F)
- vii. 20 U.S.C. § 1092(f)(1)(F)
- viii. Everytown, School Shootings in America Since 2013 (as of 2016 August 20) http://everytownresearch.org/schoolshootings/; Skadden, Arps, Slate, Meagher, & Flom LLP and Affiliates, "Fatal School Shootings in the United States 1966 -2007," in Virginia Tech Review Panel, Mass Shootings at Virginia Tech April 16, 2007 Report of the Review Panel Presented to Governor Kaine (2007 August) https://governor.virginia.gov/media/3772/fullreport.pdf; U.S. Department of Justice, Federal Bureau of Investigation, A Study of Active Shooter Incidents in the United States between 2000 and 2013 (2013 September) https://www.fbi.gov/news/stories/2014/september/fbi-releases-study-on-active-shooter-incidents/pdfs/astudy-of-active-shooter-incidents-in-the-u.s.-between-2000-and-2013; Brady Campaign to Prevent Gun Violence, Major School Shootings in the United States Since 1997 (2014 June); D. Strafford & Associates, Campus Shootings in the United States (on campus or near the campus) 1991 to Current (2015) http://www.dstaffordandassociates.com/wpcontent/uploads/2015/11/Campus-Shootings-List-11-11-15.pdf; C. Kirk, "Since 1980, 297 People Have Been Killed in School Shootings," Slate (2012 December 19) http://www.slate.com/articles/news\_and\_politics/map\_of\_the\_week/2012/12/ sandy\_hook\_a\_chart\_of\_all\_196\_fatal\_school\_shootings\_since\_1980\_map.html; Wikipedia, List of School Shootings in the United States https://en.wikipedia.org/wiki/List\_of\_school\_shootings\_in\_the\_United\_States; K12 Academics, History of School Shootings in the United States: College and University School Incidents http://www.k12academics.com/ school-shootings/history-school-shootings-united-states/college-university-school-incidents#.Vgff1ZorLct; W. Addison, "Other College Shootings," Richmond Times Dispatch (2007 April 16); In addition, searches of U.S. newspapers and wire services using Google were conducted.



# AIMING AT STUDENTS THE COLLEGE GUN VIOLENCE EPIDEMIC

#### **ACKNOWLEDGEMENTS**

This analysis was prepared by Ashley Cannon with assistance from Stephanie Ueberall, Evan Thies and Colin Wolfgang.

Layout and design by Peter Green.

© Citizens Crime Commission of New York City, Inc. 2016. All rights reserved.

For more information about the Crime Commission's initiatives to prevent gun violence visit our website: www.nycrimecommission.org

THE CITIZENS CRIME COMMISSION OF NEW YORK CITY IS A NON-PARTISAN NON-PROFIT ORGANIZATION WORKING TO MAKE CRIMINAL JUSTICE AND PUBLIC SAFETY POLICIES AND PRACTICES MORE EFFECTIVE THROUGH INNOVATION, RESEARCH, AND EDUCATION.

